# **Chap 7. Component-based Development**

# Part 7.1 Introduction to Component-based Development

- **1. Introduction**
- 2. Component-Based Development Processes
- **3. Component Models**
- 4. The CORBA Component Model (CCM)

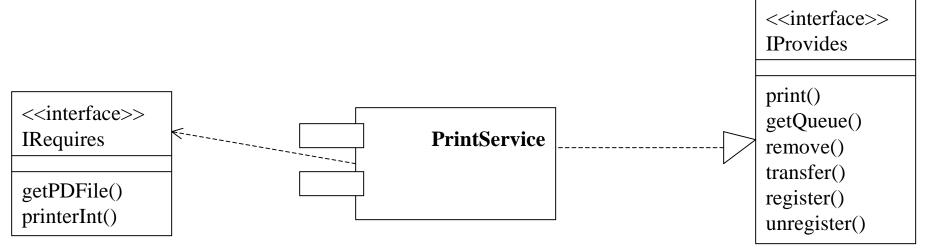
# **1. Introduction**

# Overview

-Component-based development (CBD) emerged in the late 1990s as a reuse-based approach to software systems development.
+It was motivated by the frustration that OO development had not led to extensive reuse as originally suggested.

-Components are more abstract than object classes and can be considered to be stand-alone service providers.

+Components are defined by their interfaces and in general can be thought of as having two related interfaces: *provides* and *requires*.



### **Component Categories and Abstraction**

-Software components provide a vehicle for software artifacts *reuse*, and thereby may be used at all the levels of the software life cycle: analysis, design, implementation, and deployment.

-Hence, there are various kinds of software components:

*Conceptual components:* components at the analysis and design level.

*Higher Harder States:* Here the source of t

*Deployment components*: involved in an executable system, such as dynamic libraries and executables.

-Components may also exist at different levels of abstraction:

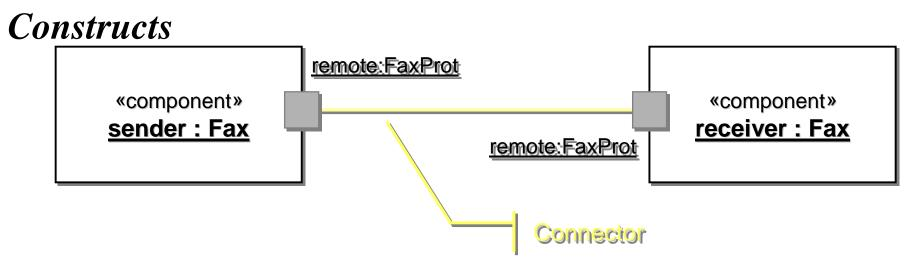
*÷Functional abstraction*: the component implements a single function such as a mathematical function. The *provides* interface is the function.

*Casual groupings*: the component is a collection of loosely related entities that might be data declarations, functions etc.

*÷Data abstractions*: the component represents a data abstraction or class in an OO language; the *provides* interface consists of operations to create, modify and access the data.

*Cluster abstractions*: the component is a group of related classes that work together (called framework); the *provides* interface is the composition of the *provides* interfaces of the objects involved.

*System abstraction*: the component is an entire self-contained system (also called COTS product); the *provides* interface is an API defined to allow programs to access the system commands and operations.



-Principal constructs used in software component modeling:
 *Component:* complex, and physical objects that interact with their environments through one or more ports.

*÷Port:* boundary object that implements some of the interfaces through which a component interacts with its surroundings.

*Connector*: abstraction for communication channels that interconnect two or more ports of components.

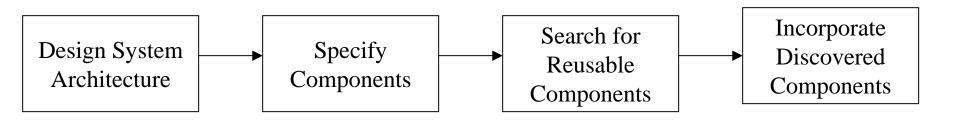
*÷Roles:* boundary object that implements the interfaces through which a connector interacts with its surroundings.

*÷Protocol:* defines the valid sequence of messages between connected ports

# 2. Component-Based Development Processes

-Component-oriented development can be integrated into a system development process in one of two ways: *opportunistic reuse* and *development with reuse*.

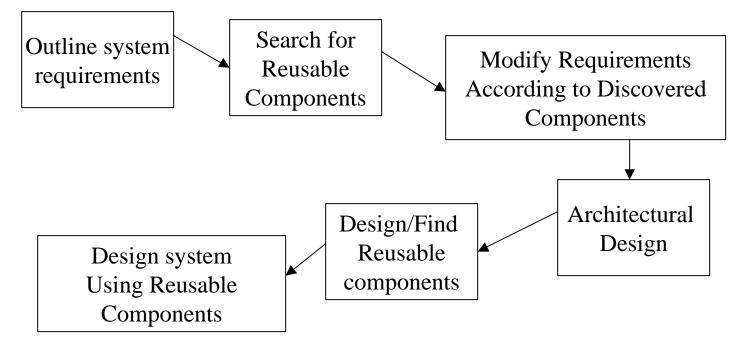
# **Opportunistic Reuse**



-The specifications are used to find reusable components which are then incorporated in the architecture.

+Although this approach may result in significant reuse, it contrasts with the approach adopted in other engineering disciplines.

### Development with Reuse



-The system requirements are modified according to the reusable components available; the design is also based around existing components.

÷Since this requires some tradeoff, the design is less efficient than a special purpose design; however, lower costs of development, rapid delivery, and increased system reliability should compensate for that.

# **3.** Component Models

-A software *component* conforms to a *component model* and can be independently deployed and composed without modification according to a *composition* standard.

### **Component Model**

-A component model defines a set of standards for component development, deployment, and evolution.

The main competing component models currently available include:
OMG's CORBA Component Model (CCM),
Microsoft's Distributed Component Object Model (DCOM)
Microsoft DotNET Framework
SUN Microsystems JavaBeans and Enterprise JavaBeans (EJB)

#### **Basic Elements of a Component Model**

-Basic elements of a component model include standards for interfaces, naming, meta data, customization, composition, evolution, and deployment.

Standards for	Description
Interfaces	Specification of component behavior and interfaces; definition of an Interface Definition Language (IDL)
Naming	Global unique names for interfaces and components.
Meta data	Information about components and interfaces.
Interoperability	Communication among components from different vendors, and/or implemented in different languages.
Customization	Interfaces for customizing components.
Composition	Interfaces and rules for combining components.
Evolution Support	Rules and services for evolving components.
Packaging and deployment	Packaging implementation and resources needed for installing and configuring a component. 9

## **Component Model Implementation**

- -Dedicated set of executable software elements required to support the execution of components that conform to the model.
- -Provide:
- +A run-time environment
- +Basic Services
- +Horizontal services that are useful across multiple domains
- +Vertical services providing functionality for a particular domain for software components.

# 4. The CORBA Component Model (CCM)

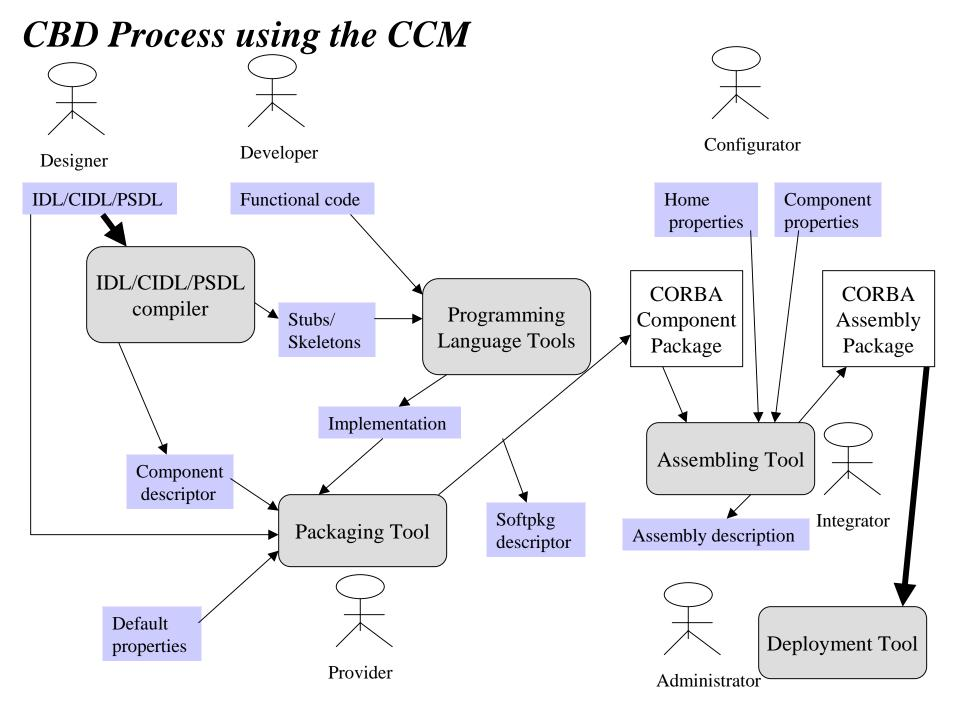
# **Overview** of the CCM

-The goals of the CORBA Component Model (CCM), like any other component model (e.g., DCOM, EJB etc.) is to facilitate reuse of CORBA applications.

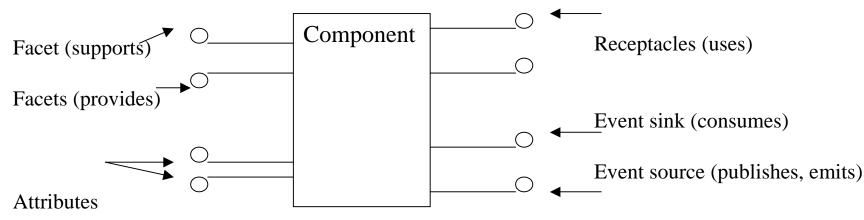
-The CCM extends the standard CORBA Interface Definition Language (IDL) by including specific features for component description.

-The CCM also introduces a new declarative language, named the *Component Implementation Definition Language (CIDL)*, which is used by code generators to generate code needed to deploy the components (in containers).

-Developers have to deal only with the development of the components and their inherent logic and functionality.



### Component Model



-The CCM defines a *component* type to represent component instances.

-Component type definitions consist of a collection of *ports* definitions. The CCM defines 2 kinds of ports: *facets* and *configuration ports*.

*+Facets:* consist of a set of interfaces that define the functionality

supported or provided by the component.

*Configuration ports:* correspond to a set of interfaces that specify how a component may interconnect and communicate with other components.

#### **Configuration Ports**

Several kinds of ports supported by the CCM, namely *receptacle*, *attribute*, *emitter*, *publisher*, and *consumer*.

-*Receptacles:* specify the external dependencies of the component, by describing the interfaces used by the component.

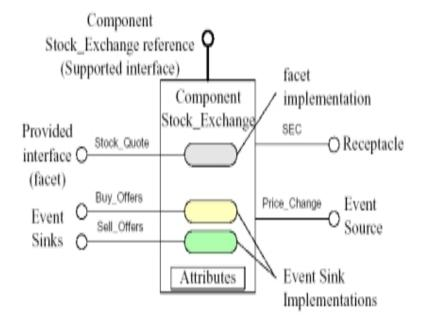
-*Attributes:* describe the properties of the component, and thereby serve as medium for their configuration and customization.

*Event sources*: specify the events published by the component; two forms of events can be generated by the component:
 *Publisher:* events for which the component is exclusive provider
 *Emitters:* events that share event channels with other event sources

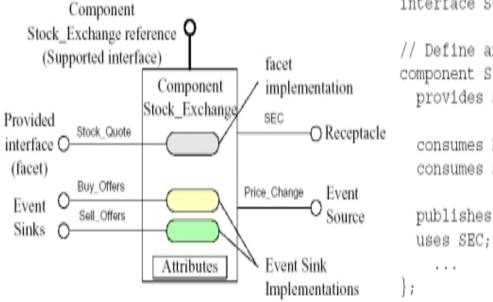
-Event sinks: specify the events consumed by the component.

#### **CCM Examples**

#### An example CCM Component



#### An example CCM Component With IDL Specification



interface Sell, Buy;

// Define an equivalent, supported interfaces component Stock\_Exchange supports Sell, Buy { provides Stock\_Quote; // Facet

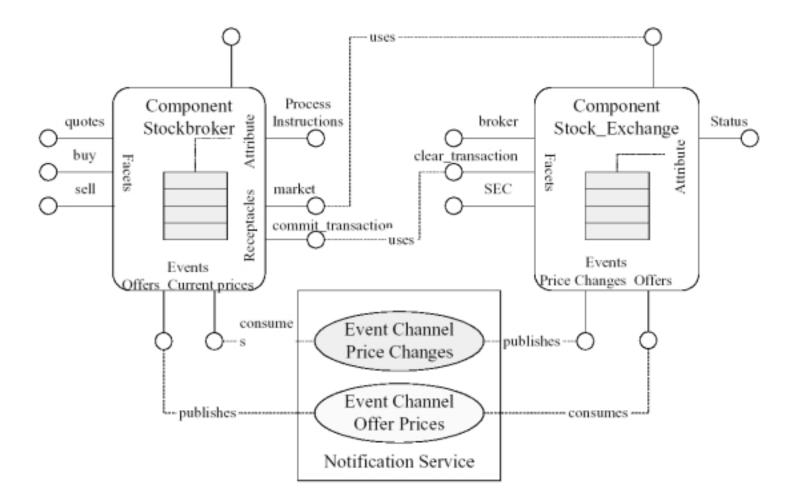
consumes Buy\_Offers; consumes Sell\_Offers;

publishes Price\_Change; // Event Source uses SEC; // Receptacle ... // Other definitions

11

Event Sinks

#### **Example of CCM Components Interactions**



Note: CCM components interact through port mechanisms

### **Component Container**

-Represents the run-time environment of component instances.

+The CORBA component container implements component access to global system services such as transactions, security, events, and persistence.

+The container reuses the existing CORBA infrastructure. In doing so, the inherent complexity of CORBA is hidden both to the developer and to the container.

# -Container and component instances interact through two kinds of interfaces:

*÷Internal API:* a set of interfaces provided by the container to component implementations.

*Callback Interfaces:* a set of interfaces provided by component implementations to the container.

